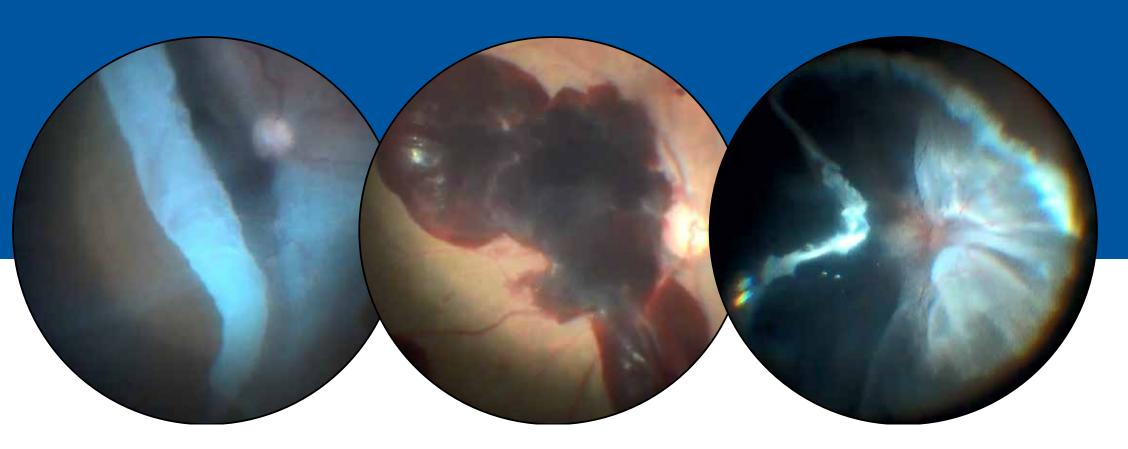


18-19
March 2023



Tough case or surgical surprise, let's learn the enterprise




## Day 1: Saturday, 18 March 2023 (2:00pm to 5:10pm)

Time	Topic	Speakers	
2:00pm to 2:10pm	Welcome address	Prashant Garg	
Session 1 - Pediatric VR Surgeries (2:10pm to 3:40 pm)			
Panel Faculty	Sengul Ozdek, Wei-Chi Wu, Tapas Ranjan Padhi		
Case 1 (2:10pm to 2:25pm)	Bilateral giant retinal tears post bilateral simultaneous vitrectomy in congenital retinoschisis	Kiran Chandra	
Case 2 (2:25pm to 2:40pm)	Large retinal haemangioma with retinal detachment in a child	Komal Agarwal	
Case 3 (2:40pm to 2:55pm)	Congenital Retinoschisis RD: A surgical dilemma	Divya Balakrishnan	
Case 4 (2:55pm to 3:10pm)	Acute combined retinal detachment in a child with Incontinentia pigmenti managed by scleral imbrication with scleral buckle	Akash Belenje	
Master Stroke Faculty Lecture 1 (3:10pm to 3:25pm)	Coats' disease: Surgical treatment and analysis of subfoveal nodules	Sengul Ozdek	
Master Stroke Faculty Lecture 2 (3:25pm to 3:40pm)	Long-term surgical outcomes in posterior and combined persistent fetal vasculature	Wei-Chi Wu	
Session 2 - Macular Surgeries (3:40pm to 5:10pm)			
Panel Faculty	Barbara Parolini, Adrian Fung, Rajeev Reddy Pappuru		
Case 1 (3:40pm to 3:55pm)	Optic disc pit maculopathy repaired by combined AMG & ILM flap coverage	Hung-Da Chou	
Case 2 (3:55pm to 4:10pm)	Sub macular and subretinal PFCL following RD repair	Nithin Teja	
Case 3 (4:10pm to 4:25pm)	Sub-Foveal Cysticercus Cyst	Veer Singh	
Case 4 (4:25pm to 4:40pm)	Myopic macular hole retinal detachment – Where was the hole?	Andrew Tsai	
Master Stroke Faculty Lecture 3 (4:40pm to 4:55pm)	Lamellar macular holes : From nomenclature to treatment	Barbara Parolini	
Master Stroke Faculty Lecture 4 (4:55pm to 5:10pm)	Epiretinal membrane - More than meets the eye	Adrian Fung	

Venue

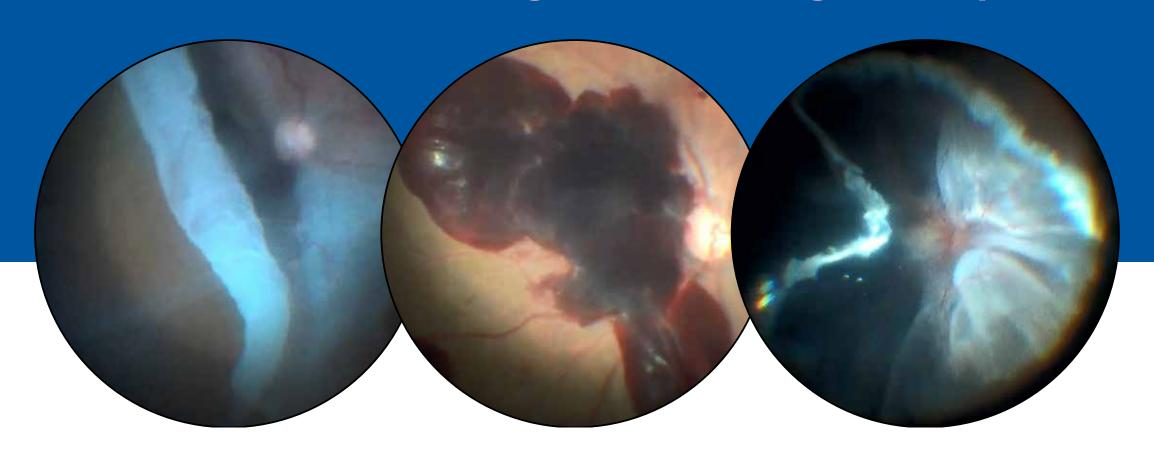
Level-6, Patodia auditorium, Kallam Anji Reddy Campus, Hyderabad







Tough case or surgical surprise, let's learn the enterprise



## Day 2: Sunday, 19 March 2023 (8:00am to 2:35pm)

Time	Topic	Speakers		
	Session 3 - Diabetic VR Surgeries (8am to 9:30am)			
Panel Faculty	Chung-May Yang, Maria Berrocal, Umesh Behera			
Case 1 (8:00am to 8:15am)	Then there was blood - A saga of post operative persistent hemorrhage	Vaibhav Sethi		
Case 2 (8:15am to 8:30am)	Subretinal Silicone Oil Migration in Post Vitrectomized Diabetic Eyes	Carlo Nasol		
Case 3 (8:30am to 8:45am)	Torrential Bleed Post Fluid Air Exchange	Aditya Sudhalkar		
Case 4 (8:45am to 9:00am)	How Vascular is too Vascular - Issues during diabetic fibrovascular dissections	Thirumalesh MB		
Master Stroke Lecture 5 (9:00am to 9:15am)	Macular holes before, during and after diabetic vitrectomy	Chung-May Yang		
Master Stroke Lecture 6 (9:15am to 9:30am)	Limited membranectomy for complex tractional retinal detachments	Maria Berrocal		
	Session 4 - Complex RD Surgeries (9:30am to 11:00am)			
Panel Faculty	Steve Charles, Ahmed Habib, Raja Narayanan			
Case 1 (9:30am to 9:45am)	IOFB GRT Recurrent GRT retained PFCL macular hole Si oil What more?	Nimesh Patel		
Case 2 (9:45am to 10:00am)	All is not lost - Revisiting cynoacrylate retinopexy	Anadi Khatri		
Case 3 (10:00am to 10:15am)	Prolene mesh to prevent anterior migration of silicon oil in a case of post traumatic aphakia with aniridia	Ritesh Narula		
Case 4 (10:15am to 10:30am)	Story of a vanished IOL	Hardik Kiri		
Master Stroke Lecture 7 (10:30am to 10:45am)	Essentials of diabetic tractional retinal detachment surgery	Steve Charles		
Master Stroke Lecture 8 (10:45am to 11:00am)	Managing PVR - From simple to advanced	Ahmed Habib		
	11:00am to 11:30am Tea Break			
	Session 5 - Trauma (11:30am to 1:00pm)			
Panel Faculty	Khalid Sabti, Matteo Forlini, Bhavik Panchal			
Case 1 (11:30am to 11:45am)	A case of post traumatic chronic cyclodialysis cleft with hypotony	Divyansh Mishra		
Case 2 (11:45am to 12:00noon)	IOFB, endophthalmitis and RD but never give up	Ahmed Roshdy Alagorie		
Case 3 (12:00noon to 12:15pm)	Endophthalmitis with corneal melt	Anusha Venkatraman		
Case 4 (12:15pm to 12:30pm)	Retinal detachment following globe perforation by peribulbar anesthesia	Maneesh Bapaye		
Master Stroke Lecture 9 (12:30pm to 12:45pm)	Microendoscopy in posterior segment trauma	Khalid Al Sabti		
Master Stroke Lecture 10 (12:45pm to 1:00pm)	IOL implants in the absence of capsular support	Matteo Forlini		
	1:00pm to 2:00pm Lunch Break			
	Session 6 - Infections and Oncology (2:00pm to 3:30pm)			
Panel Faculty	Marc de Smet, Zelia Maria Correa, Avinash Pathengay, Mudit Tyagi			
Case 1 (2:00pm to 2:15pm)	My nightmare on COVID street! - endogenous endophthalmitis with retinal detachment	Daraius Shroff		
Case 2 (2:15pm to 2:30pm)	An Amelanotic Choroidal Lesion - What could it be?	Kushal Agrawal		
Case 3 (2:30pm to 2:45pm)	Retinal capillary hemangioma : Feeder vessel ligation as a management approach	Vishal Raval		
Case 4 (2:45pm to 3:00pm)	Schrödinger's cyst - simple retinal detachment or a tumor??	Niroj Sahoo		
MasterStroke Lecture 11 (3:00pm to 3:15pm)	Endophthalmitis - when is surgery, endoscopy or peeling appropriate?	Marc de Smet		
MasterStroke Lecture 12 (3:15pm to 3:30pm)	Challenges in the management of radiation retinopathy	Zelia Maria Correa		
	Vote of Thanks	Raja Narayanan		

Venue

Level-6, Patodia auditorium, Kallam Anji Reddy Campus, Hyderabad